

THE CITY OF SAN DIEGO

REPORT TO THE CITY COUNCIL

DATE ISSUED: May 1, 2009

ATTENTION: Budget Review Committee

SUBJECT: Technical Review of Redevelopment Agency Budget

REFERENCE: IBA Report Number 09-01

IBA Report Number 09-12

REQUESTED ACTION: This is an information item. No action is required.

SUMMARY:

This report is the product of Financial Management's technical review of the Redevelopment Agency's Fiscal Year 2010 Proposed Budget. This report is submitted to the Budget Review Committee as a way to call attention to changes in year-to-year Agency budgeting and spending.

OVERVIEW AND BACKGROUND

The City of San Diego publishes a City Agencies chapter within Volume I of its Proposed and Annual Budgets. This chapter consists of a high-level overview of Agency Budgets published for the public's information; the Financial Management Department does not play a role in either constructing or monitoring Agency budgets. Agencies included in this chapter are the Redevelopment Agency, Southeastern Economic Development Corporation (SEDC), Centre City Development Corporation (CCDC), San Diego Housing Commission (SDHC), and the San Diego Data Processing Corporation (SDDPC).

During Fiscal Year 2009 various budgetary improprieties came to light associated with SEDC's budget, including the payment of unbudgeted bonuses to staff. Since that investigation, SEDC has worked to institute reforms many of which were recommended in a performance audit released in September of 2008. In addition to implementing the findings of the performance audit and other changes, the Independent Budget Analyst suggested that "Financial Management will perform a technical review [of SEDC's budget] to ensure compliance with the City's process and budget parameters." (IBA Report Number 09-01:7) Based on this recommendation, Financial Management will be providing a technical review for each of the Agencies listed in the City Agencies chapter of the Fiscal Year 2010 Proposed Budget. The technical review will include an overview of budgeted expenditures and revenues that more closely mirrors the details provided by City departments.

In previous years, City Agencies had been requested to provide an overview of expenditures for the current and proposed budget years, as well as explanations for any significant budget adjustments and details of reimbursements paid to the City. The request for information this year included more details on budgeted expenditures (including a fringe breakdown), salary information, and revenue sources. City Agencies were asked to provide actual expenditures and revenues for Fiscal Year 2008 (either audited or unaudited), their budgeted and projected expenditures and revenues for Fiscal Year 2009, and their proposed budget for Fiscal Year 2010. Budgeted salaries were only requested for Fiscal Years 2009 and 2010 however, in keeping with the standard format published in the City of San Diego's budget document.

The information in this report is what was provided to Financial Management from the City Agencies, and is more detailed and more current, than what is published in the City's Proposed Budget. The City Agencies chapter in the Proposed Budget does not include revenue budgets, nor Fiscal Year 2009 projected or Fiscal Year 2008 actual expenditures, although the City's Proposed Budget does include Fiscal Year 2008 Annual Budget information that had not been requested as part of the technical review.

Financial Management's technical reviews are not the only new element in the City Agency budget process; Agencies have also been asked to present their budget during the Budget Review Committee Hearings. These new elements of the City Agency budget process has resulted in some difficulties in coordinating these efforts as each of the Agencies have their own budget process timelines that may differ from the City's, as well as from each other's. City Agencies were also asked to provide information to Financial Management for publication and review that they had not been asked for before, and which—particularly in the case of salary information—some Agencies considered to be sensitive information. Financial Management appreciates Agency flexibility in ensuring that Agency budget process timelines accommodate the timing of the City's budget process and that the requested budget and financial information is made available in a timely fashion.

REDEVELOPMENT AGENCY

The Fiscal Year 2010 Budget for the Redevelopment Agency project areas administered by City Redevelopment totals \$54.7 million and consists of three components: capital project activities inclusive of the use of low and moderate housing funds and tax sharing payments, long term debt, and an administrative budget. The capital project budget includes non-housing projects such as funding for land acquisition, public works, property rehabilitation, and a variety of expenditures in support of these activities such as legal and economic analyses, planning and surveys, appraisals, property management, site clearance, and relocation activities. The budget also includes a Housing Enhancement Loan Program and new construction, payments to tax sharing entities, administrative costs including City services, and debt service obligations for long-term debt. The Fiscal Year 2010 Proposed Budget is funded primarily from tax increments, line of credit funds, developer proceeds, interest income, and other income.

The Redevelopment Agency is proposing a \$54.7 million expenditure budget for Fiscal Year 2010, which is a \$10.2 million or 15.7 percent decrease in the expenditure budget from Fiscal Year 2009. This decrease is due mostly to a reduction in Agency expenditures in Capital Projects of \$8.8 million or 30.8 percent, Low/Mod Housing of \$1.4 million or 13.9 percent, and Debt Service of \$1.9 million or 15.3 percent. There is actually an increase of 1.00 full-time equivalent (FTE) position and an overall increase of \$80,649 or 2.7 percent in Fiscal Year 2010 personnel

expenditures. The FTE increase is the net result of the reduction of 1.00 Info Systems Technician transferred to the newly created SAP Support Department, and the addition of 1.00 Sr. Management Analyst and 1.00 Financial Operations Manager position to work on budget and fiscal monitoring of Agency-related activities, continuing bond disclosures, internal control oversight, and bond proceeds monitoring. Further explanations of significant budget adjustments between Fiscal Year 2010 and 2009 are listed in table 5 below, while the full Redevelopment Agency Budget is attached to this review as **Attachment A**.

The Redevelopment Division positions, personnel, and non-personnel expenses are budgeted in the City of San Diego's Redevelopment Division within the City Planning & Community Investment Department. **Tables 1** and **2** below reflect the separate expenses of the Redevelopment Division and Agency, although all expenses are paid for by the Redevelopment Agency. A discussion of the Division's significant budget adjustments between Fiscal Year 2010 and 2009 can be found in *Volume II: Department Detail* of the City of San Diego's Fiscal Year 2010 Proposed Budget. The Agency's Budget (**Attachment A**) contains an estimated salary reduction savings of \$0.1 million that is also included in **tables 1** and **2** below. **Tables 1** and **2** reflect personnel expenditures that have been updated by Redevelopment staff since the City of San Diego's Fiscal Year 2010 Proposed Budget was published; actual salary reduction savings will update these Proposed Budget numbers for the City's Fiscal Year 2010 Annual Budget.

As one element of their expenditures, Agencies were asked to detail what part of their budget was spent on Professional Services. However the Redevelopment Agency does not track their Professional Services-related costs at this level of detail, and so was not able to provide this information to Financial Management.

Agency non-personnel expenses for Fiscal Year 2009 are projected to be \$30.5 million or 49.6 percent over-budget overall, due mainly to large projected expenditure increases in Capital Projects of \$19.6 million or 69.1 percent and Low/Mod Housing of \$12.8 million or 125.8 percent. The Redevelopment Agency notes that since many redevelopment projects are multi-year, expenses budgeted in prior years may not be realized until a following year. Redevelopment Division non-personnel expenditures are projected to be approximately \$0.2 million or 55.7 percent over-budget in Fiscal Year 2009, while their personnel expenditures are projected to come in \$0.1 million or 3.4 percent under-budget.

The Redevelopment Agency's and Division's Fiscal Year 2009 projected expenditures are an overall increase of \$23.8 million or 33.3 percent from Fiscal Year 2008 actual expenditures due mostly to overall increases in Agency non-personnel expenditures. Details regarding Fiscal Year 2008 Actual Expenditures (unaudited), Fiscal Year 2009 Budget and Projected Expenditures, and the Fiscal Year 2010 Proposed Budget, are displayed in tables 1 and 2 below.

TABLE 1 REDEVELOPMENT AGENCY PROPOSED BUDGET SUMMARY CITY REDEVELOPMENT PROJECT AREAS FY 2010 FY 2009 FY 2009-2010 Proposed FY 2008 Actual¹ FY 2009 Budget **Projected** Budget Change Positions² 28.00 28.00 28.00 29.00 1.00 Personnel Expense² \$ 2,655,527 3.010.987 2.908.299 3.091,636 \$ 80.649 Non-Personnel Expense (Redevelopment Division)2 \$ 536.651 \$ 327,629 S 510,156 323,478 S (4,151)Non-Personnel Expense (Redevelopment Agency)3 \$ 68,448,013 61,525,751 92,052,561 51,295,578 \$ (10,230,173)

\$

71,640,191 \$

TOTAL

64,864,367

\$

95,471,016 \$

54,710,692 \$ (10,153,675)

Note: All Division Expenses are paid for by the Redevelopment Agency. They are shown separately here to reflect the administrative work done by City staff.

¹Fiscal Year 2008 Actual numbers are unaudited.

²All positions and personnel expenses are budgeted in the City of San Diego's Redevelopment Division within the City Planning & Community Investment Department. For further details on salary, fringe, non-personnel expenditures, and revenue for the Redevelopment Division, please refer to Volume II: Department Detail; although please note that Redevelopment Division salaries have been updated since the Publication of the City's Proposed Budget.

³Due to the multi-year nature of many redevelopment projects, expenses budgeted for in prior years may not be realized in that year leading to increased expenditures in following years.

			7	TABLE 2						
	RED	EVELOPME	ENT	AGENCY E	ΧP	ENDITURES	;			
	CIT	Y REDEVE	LOF	PMENT PRO	JΕ	CT AREAS				
	FY	2008 Actual ¹	FΥ	2009 Budget		FY 2009 Projected		FY 2010 Proposed Budget	F'	Y 2009-2010 Change
PERSONNEL										
Salaries and Wages	\$	1,719,464	\$	1,997,042	\$	1,895,078	\$	2,054,165	\$	57,123
Fringe Benefits		936,063		1,013,945		1,013,221		1,037,471	Г	23,526
SUBTOTAL PERSONNEL	\$	2,655,527	\$	3,010,987	\$	2,908,299	\$	3,091,636	\$	80,649
NON-PERSONNEL (Redevelopment Division) ²		_						-		
Supplies and Services	\$	454,307	\$	204,918	\$	388,206	\$	208,947	\$	4,029
Information Technologies		64,814		109,458		110,879		104,114	Г	(5,344)
Energy/UtilIties		8,725		12,695		10,883	Г	9,859	Г	(2,836)
Equipment Outlay		8,805		558	П	188		558	Г	-
SUBTOTAL NON-PERSONNEL (Redevelopment Division)	\$	536,651	\$	327,629	\$	510,156	\$	323,478	\$	(4,151)
NON-PERSONNEL	₩		H		H		_			
(Redevelopment Agency) ³	1				l					
Capital Projects	\$	33,993,897	\$	28,419,913	\$	48,061,870	\$	19,661,934	\$	(8,757,979)
L/M Housing		20,643,523		10,143,565		22,902,335	Ė	8,731,761		(1,411,804)
Tax Sharing	Î	6,415,189		10,417,675		12,718,341		12,280,300		1,862,625
Debt Service		7,395,403		12,544,598		8,370,015		10,621,582	Г	(1,923,016)
SUBTOTAL NON-PERSONNEL (Redevelopment Agency)⁵	\$	68,448,013	\$	61,525,751	\$	92,052,561	\$	51,295,577	\$	(10,230,174)
TOTAL	\$	71,640,191	\$	64,864,367	\$	95,471,016	\$	54,710,691	\$	(10,153,676)

Fiscal Year 2008 Actual numbers are unaudited.

Note: All Division Expenses are paid for by the Redevelopment Agency. They are shown separately here to reflect the administrative work done by City staff.

The Redevelopment Agency reimburses various City of San Diego departments for services rendered. The Fiscal Year 2010 Proposed Budget for reimbursements is \$0.2 million or 4.6 percent higher than the Fiscal Year 2009 Budget due to increases in the Redevelopment Division Budget and reimbursements to City Attorney and General Government Services Billing, as well as the addition of reimbursements to Neighborhood Code Compliance and the City Planning & Community Investments Departments. The Agency is projecting an increase of \$0.3 million or 5.7 percent in reimbursement payments in Fiscal Year 2009 compared to what was budgeted. The Redevelopment Agency's Fiscal Year 2009 projection was a decrease of \$0.1 million or 2.5 percent from Fiscal Year 2008 Actual expenditures. Details regarding Fiscal Year 2008 Actual

²All positions and personnel expenses are budgeted in the City of San Diego's Redevelopment Division within the City Planning & Community Investment Department. For further details on salary, fringe, non-personnel expenditures, and revenue for the Redevelopment Division, please refer to Volume II: Department Detail; although please note that Redevelopment Division salaries have been updated since the Publication of the City's Proposed Budget.

³Due to the multi-year nature of many redevelopment projects, expenses budgeted for in prior years may not be realized in that year leading to increased expenditures in following years.

⁴Capital Projects includes Administration appropriations as Identified within the Redevelopment Agency Budget.

⁵Some Subtotals may not equal sum of the column, due to rounding.

Reimbursements (unaudited), Fiscal Year 2009 Budget and Projected Reimbursements, and the Fiscal Year 2010 Proposed Budget, are displayed in table 3 below.

REIMB		EDEVELO		NT AGEN		S/ENTITIES			
DEPARTMENT/ENTITIES	FY 20	008 Actual ¹	FY 2	009 Budget		FY 2009 Projected	FY 2010 Proposed Budget	FY	2009-2010 Change
Redevelopment Division (City Planning & Community Investment)	\$	3,642,196	\$	3,338,616	\$	3,418,455	\$ 3,415,114	\$	76,498
City Comptroller		520,675		525,037		525,037	205,000	\$	(320,037)
City Attorney		712,639		350,000		350,000	450,000	\$	100,000
City Clerk		36,853		58,511		58,511	56,511	\$	(2,000)
City Treasurer		47,177		12,800	Г	12,800	12,800	\$	
Debt Management		34,765		102,367		102,367	102,367	\$	-
Neighborhood Code Compliance (Development Services) ²				-		131,517	263,034	\$	263,034
City Planning & Community Investment		701				50,000	72,000	\$	72,000
General Government Services Billing (GGSB)				220,708		220,708	243,913	\$	23,205
TÖTAL	\$	4,995,006	\$	4,608,039	\$	4,869,395	\$ 4,820,739	\$	212,700

¹Fiscal Year 2008 Actual numbers are unaudited.

Note: Items published as reimbursements in the Fiscal Year 2009 Annual Budget were tax sharing payments to the City that are not properly characterized as reimbursements and so are not republished here.

Table 4 lists revenue sources for the Redevelopment Agency, and records an overall revenue decrease of \$10.2 million or 15.7 percent due mainly to decreases of \$9.4 million or 65.1 percent in Line of Credit Proceeds and \$1.7 million or 47.9 percent in Prior Year Revenues. The Agency explains these decreases in table 5 as a reduction of drawdowns from line of credit short-term financing, and a reduction in prior-year revenues due to utilizing a different tax increment projection methodology and lower property tax growth.

Revenues are projected to come in under-budget in Fiscal Year 2009 by \$2.9 million or 4.4 percent due to the decrease in Line of Credit Proceeds of \$6.4 million or 44.8 percent, that mitigates the projected revenue increases of \$1.7 million or 3.7 percent in Tax Increment and \$2.0 million or 321.3 percent in Interest/Lease/Note/Other Revenues. The Redevelopment Agency's Fiscal Year 2009 projected revenue is a decrease of \$1.8 million or 2.8 percent from Fiscal Year 2008 actual revenues. Details regarding Fiscal Year 2008 Actual Revenues (unaudited), Fiscal Year 2009 Budget and Projected Revenues, and the Fiscal Year 2010 Proposed Revenues, are displayed in **table 4** below.

²Fiscal Year 2010 Proposed Budget number shown here is updated from the amount of \$262,000 published in the Redevelopment Agency Budget.

	RED	EVEL	TABLE 4 OPMENT AGE		UES	
Revenue Source	FY 2008 Ac	tual ¹	FY 2009 Budget	FY 2009 Projected	FY 2010 Proposed Budget	FY 2009-2010 Change
Tax Increment	\$ 42,600	3,565	\$ 45,905,800	\$ 47,618,592	\$ 46,967,500	\$ 1,061,700
Line of Credit Proceeds	16,063	3,446	14,379,400	7,931,277	5,023,700	(9,355,700)
Developer Proceeds/						
Advances	1,003	3,830	394,700	395,000	302,000	(92,700)
Interest/ Lease/ Note/ Other						
Revenue	4,128	3,143	617,100	2,600,000	618,600	1,500
Revenue from Other Agency			116,400	-		(116,400)
Prior Year Revenues		-	3,451,000	3,451,000	1,798,900	(1,652,100)
TOTAL	\$ 63,798	3,984	\$ 64,864,400	\$ 61,995,869	\$ 54,710,700	\$ (10,153,700)

¹Fiscal Year 2008 Actual numbers are unaudited.

TABLE REDEVELOPMEN SIGNIFICANT BUDGET	NT AGEN		
Significant Budget Adjustments	Position	Revenue	Expenses
Expenditure Adjustments (Redevelopment Agency)			
Adjustment includes a reduction of drawdowns from line of credit short-term financing, an increase in City services including costs associated with the Redevelopment Division, and a reduction in the Debt Service appropriation.			
	0.00	\$ -	\$ (10,153,666)
Revenue Adjustments			
Adjustment due to a reduction of drawdowns from line of credit short-term financing. Prior-year revenues is also less in Fiscal Year 2010 than in Fiscal Year 2009 due to utilizing a different tax increment projection methodology and the lower property tax growth.			
property tax growth.	0.00	\$ (10,153,700)	\$ -

Nader Tirandazi

Julio Canizal Financial Manager

Financial Management Director

Attachment: A. Fiscal Year 2010 Redevelopment Agency Budget for the Redevelopment Project Areas Managed by the City Redevelopment Division





THE CITY OF SAN DIEGO

DATE ISSUED:

April 29, 2009

REPORT NO: RA-09-15

ATTENTION:

Honorable Chair and Members of the Redevelopment Agency,

Budget and Finance Committee

Docket of May 7, 2009

SUBJECT:

Fiscal Year 2010 Redevelopment Agency Budget for the Redevelopment

Project Areas Managed by the City Redevelopment Division

SUMMARY:

Agency Organization: The Redevelopment Agency of the City of San Diego was created by the City Council in 1958 to alleviate conditions of blight in older, urban areas. The Redevelopment Agency is able to use special legal and financial mechanisms to eliminate blight and improve economic and physical conditions in designated areas of the City. This authority is conferred on the Agency through the state of California's Health and Safety Code (Section 33000-et.seq.), also known as the California Community Redevelopment Law.

The City Council serves as the Board of Directors of the Redevelopment Agency; the Mayor serves as the Executive Director. Project implementation for the Agency is provided by three organizations:

- City Redevelopment Division (City Redevelopment)
- Centre City Development Corporation (CCDC)
- Southeastern Economic Development Corporation (SEDC)

Mission and Goals: The mission of the Redevelopment Agency (Agency) is to revitalize redevelopment project areas through community collaboration, public/private partnerships, public and private development activities and improvements in support of the City's General Plan. To accomplish this mission the Agency has established five goals, as follows:

- 1. Eliminate Blight: To eliminate blight and urban decay.
- 2. **Improve Public Infrastructure**: To provide, upgrade, restore, and enhance public infrastructure and facilities.



- 3. **Increase Housing Opportunities:** To increase the supply of housing, improve housing conditions, and increase affordable housing opportunities.
- 4. **Economic Development**: To promote economic development activities that retain and expand business and employment opportunities.
- 5. **Neighborhood Preservation:** To enhance and preserve neighborhood character, and rehabilitate historical properties.

The Agency endeavors to achieve these goals through support of community planning activities, public outreach, and through sound fiscal management practices, including the leveraging of Agency resources and enhancing private investments.

As a means to convey how the Agency's goals are implemented, the budget documents for City Redevelopment, SEDC, and CCDC include Work Plans for each Project Area.

Note: The remainder of this report pertains exclusively to the City Redevelopment Budget. Refer to the reports of SEDC and CCDC for further information budgets and project areas managed by SEDC and CCDC.

CITY REDEVELOPMENT BUDGET:

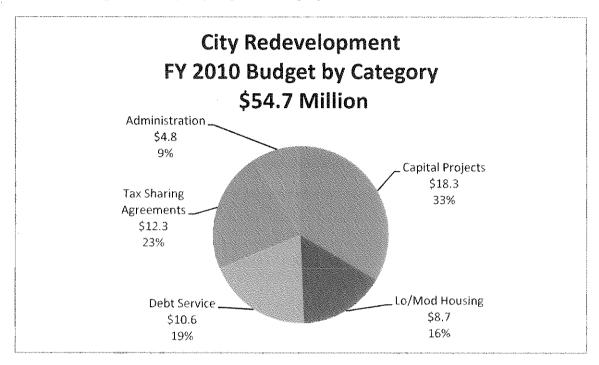
Attached for your consideration is the Fiscal Year 2010 Proposed Budget for the eleven Redevelopment Project Areas managed by the City Redevelopment Division as listed below:

- 1. Barrio Logan
- 2. City Heights
- 3. College Community
- 4. College Grove
- 5. Crossroads
- 6. Grantville

- 7. Linda Vista
- 8. Naval Training Center
- 9. North Bay
- 10. North Park
- 11. San Ysidro

EXPENDITURES

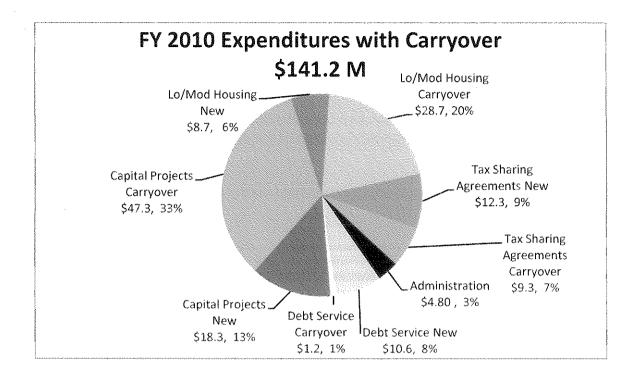
The FY 2010 Proposed Budget for the Redevelopment Project Areas managed by the City Redevelopment Division (City Redevelopment) is \$54.7 Million. The following table depicts the City Redevelopment budget by expense category:



Figures in Millions

CARRYOVER

Due to the size and scope of many redevelopment projects, revenues received in one year are often expended over the course of two, three, or even more years. As a result, the Agency typically has carryover funds that augment the Annual Budget for any given fiscal year. The expenditures by category with carryover is displayed in the chart below. For City redevelopment, the total estimated carryover going into FY 2010 is \$86.6 Million. This carryover is combined with the FY 2010 Budget of \$54.7 Million to result in a consolidated expenditure plan of \$141.2 Million. This is illustrated in the chart on the next page.



EXPENDITURE CATEGORIES

Capital Projects. This category represents the Agency's investment directly related to the execution of the respective project areas' Redevelopment Plans. Examples of expenditures include land acquisition, public works, property rehabilitation and a variety of expenditures in support of these activities such as legal and economic analyses, planning and surveys, appraisals, property management, site clearance, and relocation activities. Details of the capital projects expenditures are provided by project area starting on page 5 of the budget document.

Unallocated Projects: Upon examination of the budget document, you will observe that the Capital Projects Budget for each Redevelopment Project Area has a budget line titled Unallocated Projects. This budget line item contains funding for various redevelopment activities under consideration and analysis. This budget category line includes "placeholder" funds for projects and activities to be brought to the Agency for consideration during the fiscal year. The line item provides funding for costs associated with these future "opportunity" projects as well as property acquisitions. As projects and major acquisitions are brought forward and approved by the Agency throughout the year, new budget line items will be created for the "new" projects, essentially transferring funds from the "unallocated projects" line item to the "new" line item.

Low and Moderate Income Housing: Under Redevelopment Law, 20% of Tax Increment funds are to be allocated to activities directly related to the expansion and retention of Low and Moderate Income Housing. These funds are restricted for this purpose. The nature of Low/Mod category expenditures are similar as for Capital Projects category above, with the caveat that such expenditures are directly associated with low and moderate income housing. Details of the low and moderate income housing expenditures are provided by project area starting on page 5 of the budget document.

Housing Enhancement Loan Program: The Housing Enhancement Loan Programs (HELP) fulfill the objectives of the redevelopment plans by advocating for the rehabilitation of existing dwellings to improve physical deficiencies and preserve positive neighborhood characteristics. The Fiscal Year 2010 Budget includes the following allocations of Low and Moderate Income Housing to HELP.

City Heights College Grove	\$900,000 \$75,000	(carryover from previous year) (plus \$125,000 carryover from previous year)
Crossroads Grantville Linda Vista	\$267,500 \$160,500 \$17,293	(Procedure)
North Park	\$250,000	

Debt Service: Over the years, the Agency has issued bonds on various occasions to fund capital and low and moderate income housing projects. The Debt Service category represents the monies set aside for the required debt service payments on the bonds. In addition to bonds, the agency has debt service obligations under credit agreements with banks. The Agency also has number of outstanding loans with private developers. Annual payments for all these items are budgeted as debt service. A schedule of the budgeted debt service items for City Redevelopment is provided on page 19 of the budget document.

Anticipated Bonding: The Agency is currently working on a proposal to issue bonds for the North Park Redevelopment Project Area. The proposed bond issuance will replace existing line of credit financing which will expire on July 31, 2009. A proposal for the bond issuance is being prepared for the Agency's consideration in June, 2009. The details of the proposed issuance were not available in time for inclusion in the proposed budget. As such, a budget amendment will be proposed in concert with the Agency's consideration of the bond issuance proposal. Once the North Park bond issue is completed, the Agency anticipates refinancing the remainder of its credit agreements with

bond issuances. These proposals will be submitted for Agency approval during the upcoming fiscal year.

Debt Repayment to the City: The Agency fully recognizes the importance and need for developing a comprehensive repayment schedule for debt owed the City and had fully intended to include debt repayment to the City as a part of this year's budget. Community Development Block Grant (CDBG) is a major component of the Agency's debt to the City. The development of the debt repayment plan has been delayed due to Agency CDBG repayment issues, as follows:

In December, 2008, the Office of Inspector General of the United States Department of Housing and Urban Development (OIG) issued a report to the City pertaining to the City's Community Development Block Grant (CDBG) Program. Among the findings, the report calls for repayment of CDBG funds utilized in redevelopment project areas booked as Agency debt to the City. The repayment of these CDGB funds has historically been assumed for repayment in the "sunset" years of a project, when greater tax increment would be available and the project implementation activities requiring Agency assistance would be complete. The repayment of the CDBG debt has been accelerated pursuant to OIG and HUD-Los Angeles Office direction, and the Agency is currently developing a comprehensive debt repayment plan. It is anticipated the CDBG Repayment Proposal will be considered by the Agency and the City in mid-summer. Accordingly, the Agency requests that the overall issue of debt repayment to the City be deferred until the CDBG Repayment Proposal and the impact to the implementation of the redevelopment plans is considered.

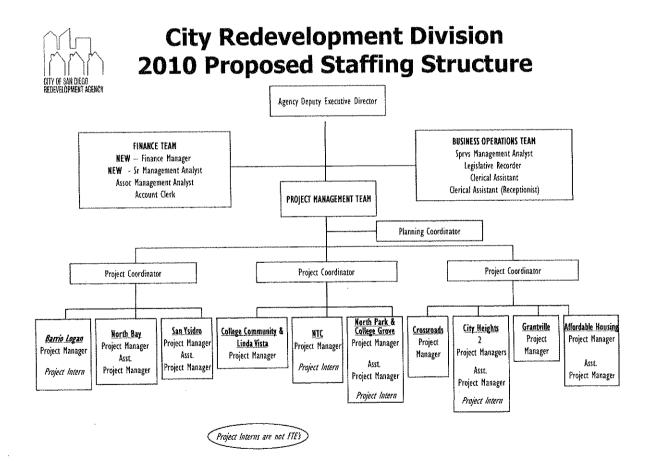
Tax Sharing Agreements: As required under Redevelopment Law, the Agency is required to share a portion of Tax Increment revenue with other local government agencies. The required payments to these agencies is budgeted in this category.

Administration: This category represents the administrative costs of the City Redevelopment Division and consists primarily of Division staff cost and the cost of services provided by City Departments. A detail of these costs are provided on page 16 of the budget document and a staffing schedule is provided on page 17.

Agency Finance Staffing: The administrative budget includes a proposal to strengthen the Division's finance section, which is currently staffed by only 3 persons tasked to perform the Agency's finance, budget, procurement, debt management, insurance, and statutory reporting functions. The proposal increases the total Division staffing by 1 position, achieved by adding a Finance Manager and Senior Management Analyst to the

Finance Section, combined with the deletion of a vacant Information Systems Technician. The Agency will receive its information technology (IT) support from existing IT resources within the City Planning & Community Investment Department via an established agreement that will reimburse the City's General Fund for these costs.

These changes to the Finance Section will enable segregation of the Agency's procurement and finance functions, strengthening internal controls while enabling improved focus, accountability and oversight in the areas of equal opportunity contracting, consultant contracting, and procurement. Finance functions will be performed by the **Finance Team** and procurement, contracting, equal opportunity contracting, and legislative recording functions will be performed by the **Business**Operations Team. The chart below illustrates the proposed organizational structure.

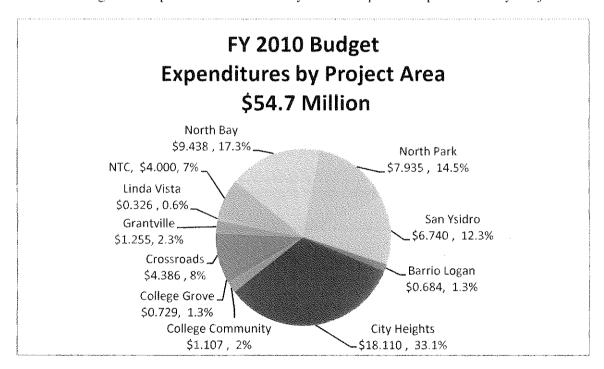


City Services: The Administration Category includes the costs of services provided to the Agency by City Departments. A summary of these costs are provided on page 18 of the Budget Document.

Code Enforcement: City Services for Fiscal Year 2010 includes Agency funding of two (2) City Zoning Investigators, one each for the Crossroads and City Heights Redevelopment Project Areas. The investigators will play a pivotal role in eliminating blight by the enforcement of Land Development Code regulations, monitoring of multifamily housing conditions, addressing vacant foreclosed properties, and other related tasks.

EXPENDITURES BY PROJECT AREA

The following table depicts the FY 2010 City Redevelopment expenditures by Project Area:

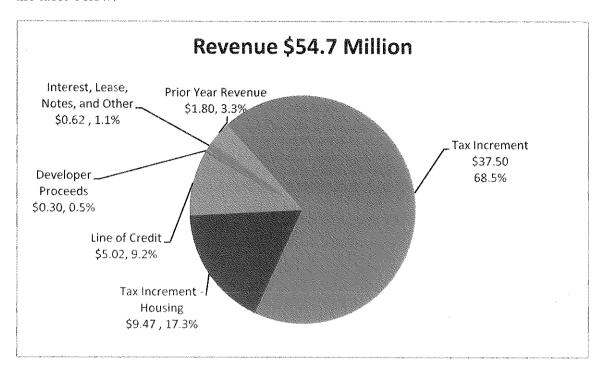


In millions

A detail of the expenditures for each project area is provided starting on page 5 of the budget document.

REVENUE

The consolidated revenue for the project areas managed by City Redevelopment is depicted in the table below:



Figures in Millions

Tax Increment: The Agency's major source of revenue is tax increment, which is generated from the growth in the assessed value of properties within each project area. The table above displays the split of tax increment between that which is statutorily restricted for low and moderate income housing purposes (**Tax Increment – Housing**) and the unrestricted tax increment.

Line of Credit: This year's budget includes appropriation for draws totaling \$5.02 million against an existing line of credit with San Diego National Bank. These draws would be available as specific projects under development become ready for Agency approval and for funding.

Prior Year Revenue: This category accounts for revenue received during Fiscal Year 2009 in excess of budget. This is predominately tax increment received in excess of budget.

Developer Proceeds: This category accounts for anticipated developer proceeds associated with the negotiation of Agency development agreements. Developer deposits typically fund

necessary Agency consulting costs during negotiations and provide "good faith" deposits through project completion.

Interest/Lease/Notes/Other: This category accounts for other miscellaneous revenue received by the Agency, typically interest, lease revenue, or notes due to the Agency.

Respectfully submitted,

Janice L. Weinrick

Deputy Executive Director Redevelopment Agency

Attachment: Fiscal Year 2010 Proposed Budget for the redevelopment project areas managed by the City Redevelopment Division.



REDEVELOPMENT AGENCY OF THE CITY OF SAN DIEGO

FISCAL YEAR 2010 BUDGET FOR THE REDEVELOPMENT PROJECT AREAS MANAGED BY

REDEVELOPMENT DIVISION
CITY PLANNING & COMMUNITY INVESTMENT DEPARTMENT



REDEVELOPMENT AGENCY OF THE CITY OF SAN DIEGO

FISCAL YEAR 2010 BUDGET

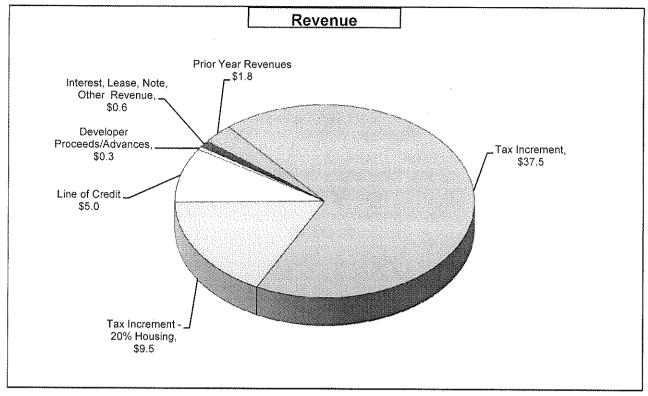
FOR THE PROJECT AREAS MANAGED BY

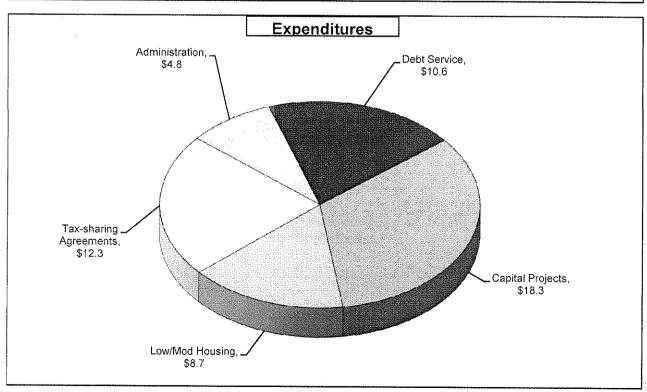
REDEVELOPMENT DIVISION CITY PLANNING & COMMUNITY INVESTMENT DEPARTMENT

Table of Contents

Revenue and Expenditures (Consolidated)	1
Revenue and Expenditures Summary (by Project Area)	3
Expenditures and Carryover by Project Area	4
Barrio Logan	5
City Heights	6
College Community	7
College Grove	8
Crossroads	9
Grantville	10
Linda Vista	11
NTC	12
North Bay	13
North Park	14
San Ysidro	15
Administrative Cost Summary	16
Position and Salary Schedule	17
City Services Expenditures	18
Debt Service Schedule	19
Fiscal Year 2010 Work Plan (by Project Area)	20
Fiscal Year 2009 Work Plan Status (by Project Area)	30

FISCAL YEAR 2010 BUDGET SUMMARY REVENUE AND EXPENDITURES \$54.7 (In Millions)





CITY REDEVELOPMENT FISCAL YEAR 2010 BUDGET SUMMARY REVENUE AND EXPENDITURES

(In Thousands)

REVENUES	
Tax Increment - Non-Housing	\$ 37,501.5
Tax Increment - 20% Housing Set a Side	9,465.9
Lines of Credit	5,023.7
Developer Proceeds / Advances	302.0
Interest, Lease, Notes, Other	618.6
Prior Years Revenues / Adjustments	1,798.9
Total Revenues	\$ 54,710.7
EXPENDITURES	
Capital Project Activities	\$ 18,283.8
Low/Mod Projects Activities	8,731.8
Tax Sharing Payments	12,280.3
Administration (Page 16)	4,793.3
Debt Service (Page 19)	10,621.6
Total Expenditures	\$ 54,710.7

CITY REDEVELOPMENT FISCAL YEAR 2010 BUDGET SUMMARY REVENUE AND EXPENDITURES (In Thousands)

***************************************						-			Navai				
	Barrio	Tio	City	College	College			Linda	Training	North	North	San	FY 2010
	Logan	an	Heights	Community	Grove	Crossroads	Grantville	Vista	Center	Bay	Park	Ysidro	Budget
Revenue													
Tax Increment	\$	528.8	\$ 11,160.6	\$ 876.8	\$ 553.7	\$ 3,299.1	\$ 791.8	\$ 63.2	\$ 3,091.2	\$ 6,651.7	\$ 5,910.7	\$ 4,573.8	\$ 37,501.5
Tax Increment - 20% Housing	₹	134.2	2,817.3	221.4	140.8	832.5	200.7	17.7	782.2	1,676.8	1,490.3	1,152.0	9,465.9
Line of Credit		•	3,769.3	ı	1	t	i	j		780.0	474.4	ì	5,023.7
Developer Proceeds/Advances		,	227.0	1		ì	•	•	t	75.0			302.0
Interest, Lease, Note, Other Revenu	_	5.4	112.7	8.9	5.6	33.3	8.0	240.7	31.3	67.1	59.6	46.1	618.6
Prior Year Revenues		16.3	22.7	1	28.6	221.6	254.3	4.8	95.8	187.1	į	8.796	1,798.9
Total Revenue	\$	684.6	\$ 18,109.7	\$ 1,107.0	\$ 728.7	\$ 4,386.4	\$ 1,254.9	\$ 326.4	\$ 4,000.5	\$ 9,437.7	\$ 7,935.0	\$ 6,739.7	\$ 54,710.7
Expenditures								4					
Capital Projects	(,,	114.5	\$ 5,465.0	, 67	\$ 407.6	\$ 2,010.9	\$ 408.2	\$ 269.3	\$ 860.8	\$ 3,394.6	\$ 2,165.3	\$ 3,187.6	\$ 18,283.8
Low/Mod Housing	Arria	134.2	1,462.4	221.6	140.8	832.5	200.7	17.7	625.3	2,454.3	1,490.3	1,152.0	8,731.8
Tax-sharing Agreements		67.9	4,229.4	143.9	107.8	1,068.3	250.9	1	989.7	2,119.5	1,862.9	1,440.0	12,280.3
Administration	e	368.0	1,223.5	252.1	72.6	474.8	395.0	39.4	363.3	406.8	568.8	628.8	4,793.3
Debt Service		1	5,729.4	489.5	•	1	ı	4	1,161.3	1,062.6	1,847.6	331,3	10,621.6
Total Expenditures	\$	684.6	\$ 18,109.7	\$ 1,107.0	\$ 728.7	\$ 4,386.4	\$ 1,254.9	\$ 326.4	\$ 4,000.5	\$ 9,437.7	\$ 7,935.0	\$ 6,739.7	\$ 54,710.7

CONSOLIDATED CITY REDEVELOPMENT PROJECTS FISCAL YEAR 2010 EXPENDITURE BUDGET

(In Thousands)

	Est. FY2009 Carryover	FY2010 Proposed	Available Budget
Capital Projects			
Barrio Logan	\$ 502.3	\$ 114.5	\$ 616.8
City Heights	17,483.4	5,465.0	22,948.4
College Community	-	146	-
College Grove	1,206.4	407.6	1,614.0
Crossroads	3,382.5	2,010.9	5,393.4
Grantville	618.6	408.2	1,026.8
Linda Vista	809.1	269.3	1,078.4
Naval Training Center	7,122.9	860.8	7,983.7
North Bay	9,479.9	3,394.6	12,874.5
North Park	4,355.5	2,165.3	6,520.8
San Ysidro	2,387.3	3,187.6	5,575.0
Total Capital Projects Expenditures	\$ 47,348.0	\$ 18,283.8	\$ 65,631.8
Affordable Housing	28,678.5	8,731.8	37,410.2
Tax Sharing Agreements	9,314.5	12,280.3	21,594.8
Administration	-	4,793.3	4,793.3
Debt Service	1,185.4	10,621.6	11,807.0
Total FY 2010 Budget	\$ 86,526.5	\$ 54,710.7	\$ 141,237.2

BARRIO LOGAN REDEVELOPMENT PROJECT FISCAL YEAR 2010 EXPENDITURE BUDGET

	Est. FY2009 Carryover		FY2010 New		Available Budget
Capital Projects					
Barrio Logan Unallocated Projects	\$ 45,000	\$	114,486	\$	159,486
Mercado	457,321				457,321
Total Capital Projects	502,321	-	114,486		616,807
Affordable Housing					
Administration	-		9,549		9,549
Barrio Logan Low/Mod Unallocated Projects	389,184		124,651	•	513,835
Total Affordable Housing	389,184		134,200		523,384
Tax Sharing Agreements	45,574		67,917		113,491
Administration	-		368,030		368,030
Debt Service	-		-		-
Total FY 2010 Budget	\$ 937,079	\$	684,633	\$	1,621,712

CITY HEIGHTS REDEVELOPMENT PROJECT FISCAL YEAR 2010 EXPENDITURE BUDGET

	Est. FY2009 Carryover	 FY2010 New	 Available Budget
Capital Projects			
City Heights Unallocated Projects	\$ 15,483,404	\$ 4,965,021	\$ 20,448,425
Public Improvements	2,000,000		2,000,000
Storefront Improvements Program	-	 500,000	500,000
Total Capital Projects	17,483,404	 5,465,021	 22,948,425
Affordable Housing			
Administration	_	28,525	28,525
City Heights Low/Mod Unallocated Funds	4,076,144	433,828	4,509,972
Home in the Heights		1,000,000	1,000,000
Housing Enhancement Loan Program (H.E.L.P	900,000	-	900,000
Verbena - San Ysidro Project Area	1,280,000		1,280,000
Total Affordable Housing	6,256,144	 1,462,353	 7,718,497
Tax Sharing Agreements	3,976,032	4,229,402	8,205,434
Administration	-	1,223,508	1,223,508
Debt Service	-	5,729,382	5,729,382
Total FY 2010 Budget	\$ 27,715,580	\$ 18,109,667	\$ 45,825,247

COLLEGE COMMUNITY REDEVELOPMENT PROJECT FISCAL YEAR 2010 EXPENDITURE BUDGET

	Est. FY2009 Carryover			FY2010 New		ailable udget
Capital Projects	\$	_	\$	••	\$	-
Total Capital Projects		, <u></u>		**		-
Affordable Housing						
Administration				4,775		4,775
College Community Low/Mod Unallocated Projects	92	26,220		216,789	1,	143,009
Total Affordable Housing	92	26,220		221,564	1,	147,784
Tax Sharing Agreements	g	2,388		143,892	2	236,280
Administration		_		252,123	:	252,123
Debt Service	1,18	5,445		489,466	1,6	374,911
Total FY 2010 Budget	\$2,20	4,053	\$	1,107,045	\$ 3,3	311,098

COLLEGE GROVE REDEVELOPMENT PROJECT FISCAL YEAR 2010 EXPENDITURE BUDGET

	Est. FY2009 Carryover	FY2010 New	Available Budget
Capital Projects			
Chollas Park Comfort Station	\$1,152,885	\$ -	\$ 1,152,885
College Grove Unallocated Projects	45,425	15,676	61,101
North Chollas Park Improvements	8,099	141,901	150,000
Public Improvements	_	250,000	250,000
Total Capital Projects	1,206,409	407,577	1,613,986
Affordable Housing			
Administration	**	1,836	1,836
College Grove Low/Mod Unallocated Projects	-	63,983	63,983
Housing Enhancement Loan Program (H.E.L.P.)	125,000	75,000	200,000
Village Green Project	397,000	-	397,000
Total Affordable Housing	522,000	140,819	662,819
Tax Sharing Agreements	138,420	107,774	246,194
Administration	-	72,575	72,575
Debt Service		-	••
Total FY 2010 Budget	\$1,866,829	\$ 728,745	\$2,595,574

CROSSROADS REDEVELOPMENT PROJECT FISCAL YEAR 2010 EXPENDITURE BUDGET

	Est. FY2009 Carryover	FY2010 New	Available Budget
Capital Projects			
Crossroads Unallocated Projects	\$ 2,541,962	\$ 814,900	\$ 3,356,862
Public Improvements	840,568	946,018	1,786,586
University Avenue Sidewalks	-	250,000	250,000
Total Capital Projects	3,382,530	2,010,918	5,393,448
Affordable Housing			
Administration		8,692	8,692
Crossroads Low/Mod Unallocated Projects	147,875	556,268	704,143
Housing Enhancement Loan Program (H.E.L.P.)		267,500	267,500
Total Affordable Housing	147,875	832,460	980,335
Tax Sharing Agreements	595,089	1,068,277	1,663,366
Administration	-	474,784	474,784
Debt Service	-		- ·
Total FY 2010 Budget	\$4,125,494	\$ 4,386,439	\$ 8,511,933

GRANTVILLE REDEVELOPMENT PROJECT FISCAL YEAR 2010 EXPENDITURE BUDGET

		Y2009 ryover		FY2010 New	 Available Budget
Capital Projects					
Grantville Master Plan Update	\$	776	\$	333,014	\$ 333,790
Grantville Unallocated Projects		-		42,988	42,988
Public Improvements	60	0,000			600,000
Storefront Improvement Program	1	7,824		32,176	50,000
Total Capital Projects	61	8,600	-	408,178	 1,026,778
Affordable Housing		-		_	_
Administration		***		10,161	10,161
Grantville Low/Mod Unallocated Projects	10	2,374		30,059	132,433
Housing Enhancement Loan Program (H.E.L.P.)		-		160,500	160,500
Total Affordable Housing	10	2,374		200,720	 303,094
Tax Sharing Agreements	23	8,992		250,919	489,911
Administration		•••		395,049	395,049
Debt Service		-		-	
Total FY 2010 Budget	\$ 95	9,966	\$	1,254,867	\$ 2,214,833

LINDA VISTA REDEVELOPMENT PROJECT FISCAL YEAR 2010 EXPENDITURE BUDGET

	Est. FY2009 Carryover	FY2010 New	Available Budget
Capital Projects Housing Enhancement Loan Program (H.E.L.P.) Administration	\$ -	\$ 2,588	\$ 2,588
Linda Vista Unallocated Projects	430,590	181,832	612,422
Property Maintenance (6905-21 Linda Vista Rd) Property Management Services (6905-21 Linda Vista	25,000	-	25,000
Rd)	4,357	34,043	38,400
Public Improvements	349,180	50,820	400,000
Total Capital Projects	809,127	269,283	1,078,410
Affordable Housing	-	-	-
Administration		367	367
Housing Enhancement Loan Program (H.E.L.P.)	-	17,293	17,293
Total Affordable Housing		17,660	17,660
Tax Sharing Agreements	-	-	-
Administration	•••	39,426	39,426
Debt Service	₩ .	-	-
Total FY 2010 Budget	\$809,127	\$ 326,369	\$ 1,135,496

NAVAL TRAINING CENTER (NTC) REDEVELOPMENT PROJECT FISCAL YEAR 2010 EXPENDITURE BUDGET

	Est. FY2009 Carryover	FY2010 New	Available Budget
Capital Projects			
Aquatic Center	\$ 467,000	\$ -	\$ 467,000
Bond Financial Advisor	35,000	-	35,000
NTC Foundation - 2nd Rehabilitation	937,334	-	937,334
NTC Park Phase 2	1,442,666	-	1,442,666
NTC Unallocated Projects	3,763,009	338,681	4,101,690
Public Improvements	477,871	522,129	1,000,000
Total Capital Projects	7,122,880	860,810	7,983,690
Affordable Housing			
Administration		9,182	9,182
El Pedregal - San Ysidro Project Area	571,000	-	571,000
Homeless Agreement	743,597	-	743,597
NTC Low/Mod Unallocated Projects	4,703,294	616,131	5,319,425
Verbena - San Ysidro Project Area	2,394,000	-	2,394,000
Total Affordable Housing	8,411,891	625,313	9,037,204
Tax Sharing Agreements	362,181	989,717	1,351,898
Administration	-	363,319	363,319
Debt Service	-	1,161,297	1,161,297
Total FY 2010 Budget	\$ 15,896,952	\$ 4,000,457	\$ 19,897,409

NORTH BAY REDEVELOPMENT PROJECT FISCAL YEAR 2010 EXPENDITURE BUDGET

	Est. FY2009 Carryover	FY2010 New	Available Budget
Capital Projects			
Citylink Developer Payment	\$ -	\$ 100,000	\$ 100,000
MTDB Public Use Lease	-	300,000	300,000
North Bay Unallocated Projects	8,362,915	1,994,567	10,357,482
Public Improvements	500,000	1,000,000	1,500,000
Storefront Improvement Program	42,000	-	42,000
YMCA Peninsula Agreement	575,000	-	575,000
Total Capital Projects	9,479,915	3,394,567	12,874,482
Affordable Housing			
Administration	_	10,823	10,823
Los Vientos - Barrio Logan Project Area	1,244,700	_	1,244,700
Mission Apartments	500,000	1,600,000	2,100,000
North Bay Low/Mod Unallocated Projects	-	63,509	63,509
Verbena - San Ysidro Project Area	1,280,000	-	1,280,000
Veterans Village Project	84,000	780,000	864,000
Total Affordable Housing	3,108,700	2,454,332	5,563,032
Tax Sharing Agreements	1,620,039	2,119,451	3,739,490
Administration	-	406,805	406,805
Debt Service	-	1,062,568	1,062,568
Total FY 2010 Budget	\$14,208,654	\$ 9,437,722	\$ 23,646,376

NORTH PARK REDEVELOPMENT PROJECT FISCAL YEAR 2010 EXPENDITURE BUDGET

		=Y2009 ryover		FY2010 New	 Available Budget
Capital Projects		·			•
Boundary Street Public Improvements	\$	-	\$	120,000	\$ 120,000
Five Star Parking Contract		60,000		•	60,000
La Boheme Debt Service	ç	000,000		-	900,000
North Park Unallocated Projects	2,3	383,532		1,770,300	4,153,832
Parking Garage Art Project		-		75,000	75,000
Renaissance Commerical Space Improvements	;	300,000		-	300,000
Storefront Improvement Program	2	212,000		200,000	412,000
Streetscape/Lighting Public Improvements		500,000		-	500,000
Total Capital Projects	4,3	355,532		2,165,300	 6,520,832
Affordable Housing					
Administration		-		15,058	15,058
Boulevard Apartments	4	130,000		-	430,000
Housing Enhancement Loan Program (H.E.L.P.)				250,000	250,000
Los Vientos - Barrio Logan Project Area	1,2	244,700		-	1,244,700
North Park Low/Mod Unallocated Projects	3,2	205,682		1,225,282	4,430,964
Verbena - San Ysidro Project Area	ę	30,000			930,000
Total Affordable Housing	5,8	310,382		1,490,340	7,300,722
Tax Sharing Agreements	1,1	71,102		1,862,947	3,034,049
Administration				568,846	568,846
Debt Service		~		1,847,609	1,847,609
Total FY 2010 Budget	\$11,3	37,016	\$	7,935,043	\$ 19,272,059

SAN YSIDRO REDEVELOPMENT PROJECT FISCAL YEAR 2010 EXPENDITURE BUDGET

	Est. FY2009 Carryover	FY2010 New	Available Budget
Capital Projects			
Public Improvements	\$ 2,000,000	\$ -	\$ 2,000,000
Redevelop Plan Update	50,000	-	50,000
San Ysidro Business Association Agreement	40,000	10,000	50,000
San Ysidro Unallocated Projects	297,328	3,177,629	3,474,957
Total Capital Projects	2,387,328	3,187,629	5,574,957
Affordable Housing			
Administration	-	16,356	16,356
El Pedregal	1,436,639	15,000	1,451,639
Home Rehabilitation Program	100,000	-	100,000
San Ysidro Low/Mod Unallocated Projects	550,079	1,070,643	1,620,722
Verbena	917,000	50,000	967,000
Total Affordable Housing	3,003,718	1,151,999	4,155,717
Tax Sharing Agreements	1,074,721	1,440,003	2,514,724
Administration	-	628,814	628,814
Debt Service	-	331,260	331,260
Total FY 2010 Budget	\$ 6,465,767	\$ 6,739,706	\$ 13,205,473

CITY REDEVELOPMENT ADMINISTRATIVE COST SUMMARY FISCAL YEAR 2010

CITY REDEVELOPMENT DIVISION COSTS

These costs are to be incurred by the City and reimbursed by the Agency out of the project budgets of the respective City Redevelopment Project Areas. These costs are contained in the City's Budget within the City Planning & Community Investment Department.

SALARIES AND BENEFITS

Personnel Intern Program / Overtime Fringe Benefits Subtotal	\$2,099,075 ¹ 90,000 1,037,500 \$3,226,575
OVERHEAD	
Rent	\$143,127
Telephone Services / Voice Network	12,331
Office Supplies / Equipment	12,290
Postage	6,321
Reproduction Expense	28,718
Advertising	2,400
Auto Expense (Mileage)	13,760
Repairs & Maintenance	900
Computer Hardware	17,650
IT/Computer Systems/Network Support	81,438
City-Directed Transfers	2,554
Other	1,960
Subtotal	\$323,449
SUMMARY	
Salaries and Benefits	\$3,226,575
Overhead	323,449
Total City Redevelopment Division Costs:	3,550,024
Reimbursement from CCDC	$(100,000)^{-2}$
Salary Reduction Savings (Estimated)	(134,910) ³
TOTAL - CITY REDEVELOPMENT DIVISION	3,315,114

AGENCY COSTS

TO

These costs are to be incurred directly by the Agency and are a component of the Capital Projects budgets of the respective Project Areas.

TAL - AGENCY ADMINISTRATION	\$4,908,605
Subtotal	\$1,593,491
City Services	1,404,591 ⁴
Consultants (excludes project-specific consultants)	7,000
Insurance	124,000
Associated Travel	25,000
Professional Development	21,000
Agency memberships	\$11,900
A summary and a summary land and the first of	444 000

ADMINISTRATIVE COST DISTRIBUTION

Total	\$4,908,605
Capital Projects	\$4.793,279
Low and Moderate Income Housing Funds	\$115,326

¹ Assumes vacancy savings of \$67,703

This page displays the administrative costs for City Redevelopment to approximate the structure displayed by SEDC and CCDC. However, significant differences exist between the structure of City Redevelopment and the corporations, resulting in budgets that necessarily have structural differences. As a practical matter, the administrative budget for City Redevelopment is the budget of the City's Redevelopment Division and is contained in the City's budget. All City Redevelopment administrataive costs are charged to the Capital Projects and Low and Moderate Income Housing funds as displayed above.

² Reimbursement from CCDC for the Barrio Logan Community Plan Update (Agency Action R-04131)

³ Estimated cost for recently negotiated salary reductions for City Employees.

⁴ Refer to Page 18

CITY REDEVELOPMENT POSITION AND SALARY SCHEDULE FISCAL YEAR 2010

PERSONNEL - BUDGETED IN CITY REDEVELOPMENT FUND (10275)

		Position Years		Salaries		Fringe		
Class		FY 2009	FY 2010					
Number	Position Title	Position	Positions	Class	Total	Class	Total	Total
1104	Account Clerk	1.0	1.0	\$37,814	\$37,814	\$ 23,304	\$ 23,304	\$ 61,118
1218	Assoc Management Analyst	1.0	1.0	63,595	63,595	30,267	30,267	93,862
2181	Asst. Department Director	1.0	1.0	139,000	139,000	56,153	56,153	195,153
1535	Clerical Assistant II	2.0	2.0	35,402	70,803	23,460	46,920	117,723
1350	Community Development	3.0	3.0	91,191	273,573	41,823	125,469	399,042
1352	Community Development II	5.0	5.0	64,118	320,590	30,354	151,770	472,360
1354	Community Development IV	12.0	12.0	79,413	952,951	38,304	459,652	1,412,603
2217	Financial Operations Manager	-	1.0	110,000	110,000	47,350	47,350	157,350
1401	Info Systems Technician	1.0	•	50,992	-	28,903	-	-
1382	Legislative Recorder I	1.0	1.0	46,882	46,882	25,447	25,447	72,329
1106	Senior Management Analyst	_	1.0	71,273	71,273	32,483	32,483	103,756
1917	Supv Management Analyst	1.0	1.0	80,297	80,297	38,685	38,685	118,982
	Overtime Budgeted							10,000
	Temporary Help/Intern							80,000
	Vacancy Factor							(67,703)
	Salary Reduction Savings (Estimated)							(134,910)
	•	28.0	29.0	869 976	2 166 778	416 533	1.037.500	\$3,091,665
	(Estimated) TOTAL PERSONNEL:	28.0	29.0	869,976	2,166,778	416,533	1,037,500	

CITY SERVICES SUMMARY FISCAL YEAR 2010

***************************************			***************************************		Attivitation of terms of the substitute of the s			Naval	MM1400000000000000000000000000000000000			
	Barrio	City	College	College			Linda	Training				Budget
CITY SERVICES	Logan	Heights	Community	Grove	Crossroads	Grantville	Vista	Center	North Bay	North Park	San Ysidro	FY 2010
Comptroller Office	16,975	50,706	8,487	3,264	15,451	18,063	653	16,322	19,238	26,768	29,074	205,000
City Attorney	30,439	86,522	76,981	5,918	27,715	32,385	26,247	29,271	34,487	47,954	52,080	450,000
City Clerk	4,679	13,978	2,340	900	4,259	4,979	180	4,499	5,303	7,379	8,015	56,511
City Treasurer	1,060	3,166	530	204	965	1,128	4	1,019	1,201	1,671	1,815	12,800
Debt Management	8,476	25,320	4,238	1,630	7,716	9,020	326	8,150	909'6	13,366	14,518	102,367
General Government												
Services Billing (GGSB)	20,197	60,331	10,098	3,884	18,384	21,491	777	19,420	22,890	31,849	34,593	243,913
Neighborhood Code												
Compliance Department	*	131,000	ı	E	131,000	ì	1	,	ı	ı	ı	262,000
Planning Department	5,962	17,809	2,981	1,146	5,427	6,344	229	5,732	6,757	9,401	10,211	72,000
Total City Services	87,787	388,832	105,655	16,947	210,916	93,410	28,453	84,414	99,482	138,388	150,307	1,404,591

CITY REDEVELOPMENT DEBT SERVICE SCHEDULE FISCAL YEAR 2010

PROJECT AREA	Debt Type	Debt Service / Project	Total
		City Heights Redevelopment Project Area, 2003 Housing Set-Aside	
City Heights	Bonds	Tax Allocation Bonds, Series A	315,598
		City Heights Redevelopment Project Area, 2003 Housing Set-Aside	
		Tax Allocation Bonds, Series B	89,369
		City Heights Redevelopment Project Area, Tax Allocation Bonds,	
		Series 1999 A	428,440
		City Heights Redevelopment Project Area, Tax Allocation Bonds,	1
		Series 1999 B	699,212
	Line of Credit	City Heights Housing Project, San Diego National Bank - Line of Credit	98,969
		City Heights Non-Housing Project, San Diego National Bank - Line of	
		Credit	242,130
	Loans	City Heights Square	2,280,000
		City Heights Urban Village - Town Home & Office Project	1,300,000
		City Heights, HUD Section 108 Loan - Regional Transportation Center	275,665
City Heights Total			5,729,382
0-110	,	College Community Redevelopment Project Area, SDSU Foundation	
College Community	Loans	(1991 Agreement)	489,466
College Community To	13)		489,466
Name of Table 20 and a	11. 10. 11	Naval Training Center Housing Project, San Diego National Bank - Line	1
Naval Training Center	Line of Credit	of Credit	156,867
		Naval Training Center Non-Housing Project, San Diego National Bank -	
		Line of Credit	496,494
	Loans	Naval Training Center, HUD Section 108 Loan - NTC Promenade	507,936
Naval Training Center	**************************************		1,161,297
North Bay	Bonds	North Bay Redevelopment Project, Tax Allocation Bonds, Series 2000	895,487
North Bay Total	Line of Credit	North Bay Housing Project, San Diego National Bank - Line of Credit	167,081
Norui Day Fotal			1,062,568
Name to Standa	D	North Park Redevelopment Project, 2003 Tax Allocation Bonds, Series	
North Park	Bonds	A North Book Book and Alberta & 2000 To Alberta Book and	543,277
		North Park Redevelopment Project, 2003 Tax Allocation Bonds, Series	
		B North Body Body visual Society T. All Vis. By J. C. i. 2000	259,332
	Line of Credit	North Park Redevelopment Project, Tax Allocation Bonds, Series 2000	482,645
	Line of Credit	North Park Housing Project, San Diego National Bank - Line of Credit	261,017
		North Park, Bank of America - Line of Credit (Tax Exempt)	58,266
North Park Total		North Park, Bank of America - Line of Credit (Taxable)	243,073
THE RESERVE OF THE PROPERTY OF	1,	[0-V:1-14-15-16-1-5:	1,847,609
San Ysidro San Ysidro Total	Loans	San Ysidro - International Gateway of the Americas Project	331,260
			331,260
Grand Total			10,621,582

REDEVELOPMENT AGENCY OF THE CITY OF SAN DIEGO

FISCAL YEAR 2010 WORK PLAN

FOR THE PROJECT AREAS MANAGED BY

REDEVELOPMENT DIVISION CITY PLANNING & COMMUNITY INVESTMENT DEPARTMENT

PROJECT AREA	PAGE
Barrio Logan	21
City Heights	22
College Community	23
College Grove	
Crossroads	24
Grantville	
Linda Vista	26
NTC	26
North Bay	27
North Park	28
San Ysidro	29

Redevelopment Agency of the City of San Diego Barrio Logan Redevelopment Project Area Fiscal Year 2010 Work Plan

Eliminate Blight

- Execute a Disposition and Development Agreement for and start construction of the Mercado del Barrio project
- Initiate a study for the expansion of the Barrio Logan Redevelopment Project Area

Improve Public Infrastructure

• Establish a Capital Improvement Project for the improvement of the Paradise Senior Center

Increase Affordable Housing

- Start construction of an affordable housing development on the Mercado del Barrio Project site
- Complete construction of the Los Vientos Family Apartments Project, an affordable 89-unit multi-family residential development
- Complete construction of the La Entrada Family Apartments Project, an affordable 85-unit multi-family residential development

Neighborhood Preservation

- Identify a new location for display of Aztec Brewery murals and artifacts
- Execute an agreement with a non-profit organization to perform community improvements, tree planting, graffiti removal, clean-ups of public right-of ways and other community enhancement activities

Economic Development

- Support participation in the Storefront Improvement Program
- Support participation in Federal Renewal Community, Metro Enterprise Zone and other economic development programs.

Redevelopment Agency of the City of San Diego City Heights Redevelopment Project Area Fiscal Year 2010 Work Plan

Eliminate Blight

- Demolish Agency owned building at the northeast corner of University Avenue and Interstate 15.
- Continue studies for use of Caltrans excess parcels at El Cajon Boulevard and Interstate 15 and University Avenue and I-15. Pursue purchase of remaining three City owned properties.
- Continue due diligence and acquire identified available properties for future development.
- Commence construction of the City Heights Square development.
- Fund Code Enforcement Services to address vacant foreclosed properties and stabilize neighborhood.

Improve Public Infrastructure

- Oversee community design and construction of the 5,348 square foot City Heights Square pocket park.
- Purchase and install identified street lights throughout the City Heights Redevelopment Project Area.
- Pursue financing and implementation of public infrastructure.

Increase Affordable Housing

- Continue discussions with the City Heights Community Development Corporation for a proposed affordable housing project.
- Work with property owners and developers in the provision of market rate and affordable housing.

Economic Development

- Manage the City Heights Storefront Improvement Program.
- Obtain Agency Board approval for Community Enhancement program for home and community improvements.

Neighborhood Preservation

- Pursue an Owner Participation Agreement with the property owner for a historic rehabilitation of the Silverado Ballroom.
- Continue to fund the Home in the Heights-First Time Homebuyer Program.
- Continue to fund the Housing Rehabilitation program.

Redevelopment Agency of the City of San Diego College Community Redevelopment Project Area Fiscal Year 2010 Work Plan

Eliminate Blight

• Partner with developer for Core Sub-Area Mixed Use Projects

Increase Affordable Housing

• Solicit developers for affordable student housing projects

Neighborhood Preservation

• Resolve issues related to SDSU 2007 Master Plan

Redevelopment Agency of the City of San Diego College Grove Redevelopment Project Area Fiscal Year 2010 Work Plan

Improve Public Infrastructure

- Provide funding for installation of street lights along College Avenue and College Grove Drive
- Initiate design of improvements in and around Chollas Lake

Economic Development

• Promote use of the College Grove Park & Ride

Neighborhood Preservation

• Implement a Housing Enhancement Loan Program (HELP).

Redevelopment Agency of the City of San Diego Crossroads Redevelopment Project Area Fiscal Year 2010 Work Plan

Eliminate Blight

- Install additional street lights along University Ave.
- Continue to work with City Departments and community to install additional street lights within Project Area.
- Continue to support and assist with pre-development for the Chollas Triangle area with property owners, business owners, community and developers.
- Continue to work with property owners, business owners, community and developers to encourage private development within the Project Area.
- Continue to work with City Departments and community to prepare transportation plans (i.e., corridor or mobility studies) for University Ave. and El Cajon Blvd.
- Continue to pursue opportunity purchases of real property.

Improve Public Infrastructure

- Continue pre-engineering work to repair, replace and construct concrete sidewalks along University Avenue.
- Continue to work with City Departments to repair, replace and construct concrete sidewalks within Project Area.
- Work with City Departments and the community to evaluate short and long term funding to construct the North Chollas Park comfort station.

Increase Affordable Housing

- Continue to assist the developer with the construction of the 47 affordable residential units that are part of the CentrePoint mixed-use project.
- Continue to assist the developer with the rehabilitation of 92 affordable rental units that are part of the Village Green Apartments.
- Continue to work with property owners, business owners and developers to develop or rehabilitate affordable rental units within Project Area.
- Continue to support and fund the Housing Enhancement Loan Program.

Economic Development

- Implement and provide funding for the Renaissance Commercial Program in cooperation with the College Business District per the proposed Agency wide Storefront Improvement Program and guidelines.
- Continue to seek grants/loans for public improvements to supplement Redevelopment Agency funds.

Neighborhood Preservation

- Continue to work with property owners and seek funding to preserve key or historically significant structures.
- Continue to incorporate historic elements into new development/rehabilitation projects.

Redevelopment Agency of the City of San Diego Grantville Redevelopment Project Area Fiscal Year 2010 Work Plan

Eliminate Blight

- Continue work with Community Planning, consultants, stakeholders, business owners, property owners and community regarding master plan effort for sub-area A and sub-area B of the Project Area.
- Provide tax increment funds for master plan effort for sub-area A.
- Assess the feasibility of implementing a neighborhood enhancement grant program.

Improve Public Infrastructure

- Continue work to identify short- and long-term financing to fund the realignment of Alvarado Canyon Rd. realignment and implement Mission Gorge Rd./I-8 traffic improvements.
- Continue work to identify short- and long-term financing to fund storm drain improvements for the project area in coordination with property owners and business owners.
- Continue work to identify short- and long-term financing to fund Alvarado Creek studies and enhancements including hydrology.
- Continue work to identify short- and long-term financing to fund San Diego River Park enhancements within the project area.
- Work with County of San Diego to implement the Joint Projects Agreement.

Increase Affordable Housing

- Revise and implement the Housing Enhancement Loan Program for the expenditure of housing funds.
- Work with County of San Diego to implement provisions of the Affordable Housing Credit/ Allocation Agreement.
- Assess the feasibility of implementing a neighborhood enhancement grant program.

Economic Development

- Assess the feasibility of implementing an Enhanced Storefront Improvement Program for small business to make the community more attractive and stimulate private investment.
- Continue to work with the property owners, business owners and developers adjoining the Grantville Trolley Station to effectuate Transit Oriented Development projects.
- Seek out private development opportunities and private investment.

Neighborhood Preservation

• Seek grants/loans for historical preservation to supplement Redevelopment Agency funds.

Redevelopment Agency of the City of San Diego Linda Vista Redevelopment Project Area Fiscal Year 2010 Work Plan

Eliminate Blight

Development of Agency-owned property

Neighborhood Preservation

Linda Vista Housing Rehabilitation Program

Improve Public Infrastructure

• Identify future Public infrastructure needs

Increase Housing Opportunities

• Continue Housing Enhancement Loan Program (HELP) funding with Linda Vista Housing Funds

Economic Development

• Development of Agency-owned property

Redevelopment Agency of the City of San Diego Naval Training Center Redevelopment Project Area Fiscal Year 2010 Work Plan

Eliminate Blight

- Continue NTC Park construction
- Continue processing approvals for Public Safety Training Institute
- Continue historic rehabilitation within Civic, Arts and Cultural Complex
- Continue negotiations with the Regional Water Quality Control Board and the Navy regarding the Boat Channel transfer

Improve Public Infrastructure

• Continue off-site infrastructure improvements

Increase Affordable Housing

- Continue monitoring Homeless Assistance Agreement
- Provide funding to Agency Affordable Housing Opportunity Fund

Economic Development

• Continue processing East side hotel approvals

Neighborhood Preservation

• Continue support of NTC Foundation to rehabilitate historic buildings

Redevelopment Agency of the City of San Diego North Bay Redevelopment Project Area Fiscal Year 2010 Work Plan

Eliminate Blight

- Initiate construction of the Peninsula YMCA Improvements
- Begin Urban Corps LEED Recycling Educational Center Improvements

Improve Public Infrastructure

- Start construction on the Five Points Pedestrian Improvements
- Start construction on the Washington Street Median Improvements
- Complete the design of the Clairemont Drive Median Improvements
- Complete the design of the Voltaire Street Bridge Retrofit
- Consider funding for two public improvement projects

Increase Affordable Housing

- Complete construction of Stella at Five Points
- Initiate construction of Veterans Village of San Diego, Phase III
- Consider potential new affordable housing development at the corner of Washington and Hancock Street

Economic Development

- Assist the City in completing the Midway Pacific Highway Corridor and Old Town Community Plan Update
- Assist the City in completing the Uptown Community Plan Update
- Continue the Five Points Traffic Circulation Study
- Continue to market and implement the Morena Blvd. Storefront Improvement Program
- Approve the North Bay Storefront Improvement Program

Neighborhood Preservation

 Assist with the implementation of a Banner District in the Morena Boulevard Business District

Redevelopment Agency of the City of San Diego North Park Redevelopment Project Area Fiscal Year 2010 Work Plan

Eliminate Blight

 Provide Agency funds for property improvements along University between Grim and 31st.

Improve Public Infrastructure

- Begin construction of streetscape improvements along 29th Street and North Park Way adjacent to a proposed mini-park
- Provide Agency funds for streetscape improvements on University between Grim and 31st.
- Transfer the Agency owned surface parking lot behind the North Park Theatre to the City of San Diego for construction of a proposed minipark.

Increase Affordable Housing

- Begin rehabilitation of the North Park Inn (University Avenue west of Pershing) to provide for 17 units of permanent supportive rental housing.
- Enter into an Owner Participation Agreement for 82 units of affordable rental housing (Florida Street south of University).
- Negotiate an Owner Participation Agreement for affordable rental housing (El Cajon and Georgia).

Economic Development

- Implement the enhanced storefront improvement program.
- Improve signage at the North Park Parking Garage.

Neighborhood Preservation

- Recapitalize the Housing Enhancement Loan Program (HELP).
- Begin rehabilitation of the historic Lafayette Hotel (El Cajon Blvd west of Louisiana).
- Negotiate forgivable loans with property owners along University between Grim and 31st for commercial rehabilitation.

Redevelopment Agency of the City of San Diego San Ysidro Redevelopment Project Area Fiscal Year 2010 Work Plan

Eliminate Blight

- Consider adopting Plan Amendment to extend Eminent Domain Authority
- Complete Mid-Term Review of San Ysidro Redevelopment Implementation Plan

Improve Public Infrastructure

- Complete first phase of San Ysidro Lighting Project
- Initiate planning and design for second phase of San Ysidro Lighting Project
- Complete Camino de la Plaza Improvement Project
- Complete planning and design of West Camino de la Plaza Improvement Project

Increase Affordable Housing

- Complete construction of the El Pedregal Family Apartments
- Implement Verbena Project (OPA) subject to developer obtaining financing

Economic Development

- Consider entering into various Owner Participation Agreements with business property owners to fund their Storefront Improvements
- Consider Amendment to Agreement with the San Ysidro Business Association for expanded economic revitalization activities
- Consider approving the 6th Implementation Agreement for development of Las Americas West
- Consider making offer to sale Civic Parcel to ownership of Las Americas West, or release possible Request for Proposal (RFP) for subject property

Neighborhood Preservation

- Consider Agreement with Casa Familiar for targeted marketing and outreach of enhanced Residential Rehabilitation Program
- Consider agreement with a non-profit organization to perform community improvements, tree planting, graffiti removal, clean-ups of public right-of ways and other community enhancement activities
- Assist the City in initiating the San Ysidro Community Plan Update

REDEVELOPMENT AGENCY OF THE CITY OF SAN DIEGO

STATUS OF THE FISCAL YEAR 2009 WORK PLAN

FOR THE PROJECT AREAS MANAGED BY

REDEVELOPMENT DIVISION CITY PLANNING & COMMUNITY INVESTMENT DEPARTMENT

PROJECT AREA	PAGE
Barrio Logan	 31
City Heights	 32
College Community	 34
College Grove	
Crossroads	
Grantville	
Linda Vista	 . 38
NTC	 . 38
North Bay	 . 39
North Park	 41
San Vsidro	42

Redevelopment Agency of the City of San Diego Barrio Logan Redevelopment Project Area Status of FY 2009 Work Plan

Eliminate Blight

- Execute a Disposition and Development Agreement (DDA) for the Mercado del Barrio project
- Complete a study for the expansion of the Barrio Logan Redevelopment Project Area

Status

- In progress, the Agency is currently in an Exclusive Negotiating Agreement with a developer, progress is being made towards a DDA
- Pending

Improve Public Infrastructure

• Execute an agreement with the San Diego Community College District for the expansion of the Cesar Chavez Continuing Education Center

Status

 An agreement with the San Diego Community College District (SDCCD) is no longer necessary as the SDCCD has purchased its own property and plans to independently develop its site

Increase Affordable Housing

- Complete construction of the Los Vientos Family Apartments Project, an affordable 89-unit multi-family residential development
- Complete construction of the La Entrada Family Apartments Project, an affordable 85-unit multi-family residential development

Status

- Under construction
- Under construction

Neighborhood Preservation

 Identify new location for display of Aztec Brewery murals and artifacts

Status

• A location for display of the Aztec Brewery murals is still being considered

Redevelopment Agency of the City of San Diego City Heights Redevelopment Project Area Status of FY 2009 Work Plan

Eliminate Blight

- Enter into a development agreement for the Northeast Corner of University Avenue and State Route 15.
- Initiate studies for use of Caltrans excess parcels at El Cajon Boulevard and Interstate 15 and University Avenue and I-15.
- Fund Community Enhancements that are consistent with the City Heights Five Year Implementation Plan.
- Pursue the purchase of available properties for future development.
- Enter into a Second Implementation Agreement for the City Heights Square development.

Status

- Agency did not enter into a development agreement with developer. Subject site is still occupied by two tenants and relocation activities are in process.
- Negotiations with Real Estate
 Assets were completed for two
 priority parcels. This item is
 pending Agency Board approval.
 City and Agency applied to
 SANDAG for funding for Smart
 Growth Study
- Agency funded 20 bus shelters and benches to be installed along University Avenue.
- Due diligence underway or completed for several opportunity purchases.
- Agency Board approval December 2, 2008.

Improve Public Infrastructure

• Fund the construction and design of the 5,348 square foot City Heights Square pocket park.

Status

• Agency Board approval December 2, 2008. Project design underway.

Increase Affordable Housing

- Continue discussions with the City Heights Community Development Corporation for a proposed affordable housing project.
- Continue to pursue acquisition rehabilitation projects to create affordable units in City Heights.

- Continue discussions with the CHCDC.
- Agency funded rehabilitation of 11 housing units for victims of domestic violence.

City Heights - Status of Fiscal Year 2009 Work Plan - Continued

Economic Development

- Refine and expand the City Heights Adopt-a-Block commercial façade improvement program.
- Continue to fund the Community FACELIFT and Project C.L.E.A.N

Status

- Finalizing program guidelines for City Heights Storefront Improvement Program.
- Request for Proposal for Community Enhancement Program was issued. This item is pending Agency Board approval.

Neighborhood Preservation

- Enter into an Owner Participation
 Agreement with the property owner
 for a historic rehabilitation of the
 Silverado Ballroom.
- Euclid Tower
- Continue to fund the Home in the Heights-First Time Homebuyer Program.
- Continue to fund the Housing Rehabilitation program.

- Continue discussions with property owner to pursue entering into an Owner Participation Agreement for a historic rehabilitation of the Silverado Ballroom.
- Expected to be completed April 20, 2009.
- Request for Proposal for consultant services was issued. Pending Agency Board approval.
- HELP Guidelines approved by Agency Board on January 13, 2009. Funded 13 loans with 9 loans currently in process for FY09.

Redevelopment Agency of the City of San Diego College Community Redevelopment Project Area Status of FY 2009 Work Plan

_ T.,
• In process
• Developer has cancelled project

Increase Affordable Housing	Status
 Solicit developers for affordable 	In process
student housing projects	

Neighborhood Preservation	Status
Resolve issues related to SDSU 2007 Master Plan	In litigation

Redevelopment Agency of the City of San Diego College Grove Redevelopment Project Area Status of FY 2009 Work Plan

Improve Public Infrastructure	Status
Begin construction of improvements at Chollas Lake Park.	 An Agency action has been prepared to fund the construction of a comfort station with funds from the Crossroads Project Area

Redevelopment Agency of the City of San Diego Crossroads Redevelopment Project Area Status of FY 2009 Work Plan

Eliminate Blight

- Complete the installation of up to 40 additional street lights along University Avenue.
- Continue to support and assist development within the Chollas Triangle area.
- Execute an Exclusive Negotiation
 Agreement and work with the development
 team or teams selected for the Chollas
 Triangle project.
- Continue working with property and business owners to encourage private development in the project area.
- Continue to work with property owners and business owners to enter into Owner Participation Agreements (OPA) or Disposition Development Agreements (DDA) to effectuate development.
- Work with the Community Planning Division and other City Departments to prepare a mobility study for El Cajon Boulevard.
- Pursue opportunity purchases of real property.

Status

- Work with City Engineering to install street lights.
- Agency applied for SANDAG grant to fund Chollas Triangle community plan amendment.
- Negotiations for Chollas Triangle ENA have been postponed due to economic conditions.
- Continue to work with property and business owners to effectuate new investment.
- Respond to inquiries on an ongoing basis.
- Working with City Engineering to prepare a Corridor Study or other transportation study for El Cajon Boulevard.
- Ongoing

Improve Public Infrastructure

- Continue pre-engineering work to repair, replace and construct sidewalks along University Avenue.
- Work with City Departments and the community to evaluate short and long term funding to construct the North Chollas Park comfort station.

- Existing conditions report for University Avenue sidewalks completed. City Engineering preparing a corridor study.
- Working with City Departments and community to identify and acquire funding for the construction of the North Chollas comfort station.

Crossroads Redevelopment Project Area Status of Fiscal Year 2009 Work Plan *Continued*

Increase Affordable Housing

- Assist with the construction of the 47
 affordable for-sale units that are part of the
 CentrePoint mixed-use project and assist
 the property owner with obtaining a Prop 1C Infrastructure Grant from the State.
- Continue to support, enhance and fund the Housing Enhancement Loan Program (HELP).

Status

- Demolition is continuing on the CentrePoint development. Developer is seeking a Fourth Implementation Agreement.
- Agency revised and expanded Housing Enhancement Loan Program (HELP) and provided additional funding. Program has provided 6 loans to low and moderate income homeowners.
- Agency entered into Exclusive Negotiation Agreement with Wakeland Village Green Apartments LP to rehabilitate and provide
 92 affordable rental units within Project Area.

Economic Development

- Implement and provide funding for the Renaissance Commercial Program in cooperation with the College Business District per the proposed Agency wide Storefront Improvement Program (SIP) and guidelines.
- Continue to seek grants/loans for public improvements to supplement Redevelopment Agency funds.

Status

- Finalizing guidelines and program requirements.
- Seeking grants/loans (i.e., SANDAG, Federal Earmarks) for public improvements to supplement Agency funds.

Neighborhood Preservation

- Work with property owners and seek funding to preserve key or historically significant structures.
- Incorporate historic elements into new development/rehabilitation projects.

- Respond to inquiries and seeking opportunities on an ongoing basis.
- Work with property and business owners and developers on an ongoing basis.

Redevelopment Agency of the City of San Diego Grantville Redevelopment Project Area Status of FY 2009 Work Plan

Eliminate Blight	Status
Continue working with Community Planning and Urban Form Divisions regarding a master plan amendment for subareas A and B of the project area.	 Master Plan underway. Agency will be providing funding for master plan effort for Sub-Area A.
Improve Public Infrastructure	Status
 Assess the feasibility and recommend short- and long-term financing options to fund Mission Gorge traffic improvements, storm drain improvements, Alvarado Creek studies, and San Diego River Park enhancements within the project area in coordination with the Urban Form Division and other City Departments and Public Agencies. 	 Seeking/pursuing with City Departments, Public Agencies and property/business owners to identify short- and long-term financing options in order to fund the realignment of Alvarado Canyon Rd., Mission Gorge Rd./ I-8 traffic improvements, Alvarado Creek storm drain studies & improvements, and San Diego River Park enhancements within the Project Area.
Increase Affordable Housing	Status
 Implement the approved Housing Enhancement Loan Program (HELP) for the expenditure of low and moderate income housing funds that will have a positive impact on adjoining neighborhoods. 	Refining guidelines and eligibility area.
Economic Development	Status
 Implement the Enhanced Storefront Improvement Program (ESIP) which will make small business and the community more attractive and stimulate private investment in the surrounding area. 	 Finalizing guidelines and program requirements.
 Work with the Metropolitan Transit System (MTS) to effectuate a Transit Oriented Development (TOD) project at the MTS Grantville Trolley Station. Seek out private development opportunities and private investment. 	 Working with other City Departments and MTS to evaluate a TOD project at the MTS Grantville Trolley Station. Ongoing.
	Chatria
 Neighborhood Preservation Seek grants/loans for neighborhood preservation to supplement Redevelopment Agency funds. 	Status Ongoing.

Redevelopment Agency of the City of San Diego Linda Vista Redevelopment Project Area Status of FY 2009 Work Plan

Eliminate Blight	Status
 Development of Agency-owned property 	Ongoing
Neighborhood Preservation	Status
 Linda Vista Housing Rehabilitation Program (now called Housing Enhancement Loan Program (HELP) 	• Ongoing

Redevelopment Agency of the City of San Diego Naval Training Center Redevelopment Project Area Status of FY 2009 Work Plan

Eliminate Blight	Status
 Complete Shoreline Plaza renovation/rehabilitation 	Completed
 Continue NTC Park construction Process approvals for Public Safety Training Institute (PSTI) Continue historic rehabilitation within Civic, Arts and Cultural Complex Continue negotiations with the Regional Water Quality Control Board and the Navy regarding the 	 Ongoing PSTI processing entitlements Ongoing Ongoing
Boat Channel transfer Improve Public Infrastructure	Status
Continue off-site infrastructure improvements	• Ongoing
Economic Development	Status
Process East side hotel approvals	 Hotel developer processing entitlements
Increase Housing Opportunities	Status
 Continue monitoring Homeless Assistance Agreement 	 Ongoing
 Provide funding to Agency Affordable Housing Opportunity Fund 	Ongoing

Redevelopment Agency of the City of San Diego North Bay Redevelopment Project Area Status of FY 2009 Work Plan

Begin Peninsula YMCA Improvements	Continued coordination efforts with the organization regarding rehabilitation of the YMCA
Improve Public Infrastructure • Complete the Five Points Pedestrian Improvements	Status Continued to work with the City to design and construct the Five Points Pedestrian Improvements
Complete the Washington Street Median Improvements	Continued to work with the City to design and construct the Washington Street Median Improvements
Design the Clairemont Drive Median Improvements	Partnered with the developer to design and construct the Clairemont Drive Median Improvements
Complete the design of the Voltaire Street Bridge Retrofit	Continued to work with the City to complete the design and construction of the Voltaire Street Bridge Retrofit Project

Increase Affordable Housing	Status
Complete Stella at Five Points	Continue construction of Stella at Five Points an 85 unit Condo Complex with 13 Affordable Housing Units
 Complete Veterans Village of San Diego, Phase II 	Onsite improvements completed; construction of retaining wall underway
 Begin Veterans Village of San Diego, Phase III 	 Funded Phase III improvements which will include 96 transitional housing units for Homeless Veterans.

North Bay Redevelopment Project Area Status of Fiscal Year 2009 Work Plan – Continued

 Continue the Midway Pacific Highway Corridor and Old Town Community Plan Update Begin the Uptown Community Plan Update Continue the Morena Blvd. Storefront Improvement Program Begin the North Bay Storefront Improvement Program 	 Approved funding for the Midway/Old San Diego Community Plan Update. Continued to work with City staff on the Uptown Community Plan Update Funded a loan for Bayview Building for Façade Improvements. Draft guidelines and supporting documentation for proposed program have been completed and are under review
Neighborhood Preservation	Status
Midway/Old San Diego Community Plan Update	 Approved funding for the Midway/Old San Diego Community Plan Update.

Redevelopment Agency of the City of San Diego North Park Redevelopment Project Area Status of FY 2009 Work Plan

Eliminate Bl	ight
--------------	------

Begin construction of property improvements along University between Grim and 31st.

Status

• On hold due to the pending sale and development of 3067 University Avenue.

Improve Public Infrastructure

- Begin construction of streetscape improvements along 29th and North Park Way adjacent to the mini-park.
- Begin construction of streetscape improvements on University between Grim and 31st.

Status

- \$1.43 million in tax increment funds is being provided to the City to fund the improvements.
- On hold due to the pending sale and development of 3067 University Avenue.

Increase Affordable Housing

• Negotiate an Owner Participation Agreement for affordable rental housing (El Cajon and Georgia).

Status

 Developer applying for State of California Proposition 1C funds to leverage potential Agency assistance.

Economic Development

- Implement the enhanced storefront improvement program in cooperation with North Park Main Street.
- Improve signage at the North Park Parking Garage.

Status

- Pending Agency board approval of the program.
- Temporary signage has been installed. Permanent signage to be designed along with design of the adjacent mini-park.

Neighborhood Preservation

- Implement the Housing Enhancement Loan Program (HELP).
- Negotiate Owner Participation
 Agreements with property owners
 along University between Grim and
 31st for commercial rehabilitation.

- Program has been implemented
- On hold due to the pending sale and development of 3067 University Avenue.

Redevelopment Agency of the City of San Diego San Ysidro Redevelopment Project Area Status of FY 2009 Work Plan

Elin	inate	Blight

- Consider adopting Plan
 Amendment to extend Eminent
 Domain Authority
- Consider approving re-formation of Project Area Committee (PAC)

Status

- Blight study and environmental analysis completed; Amendment to be considered in Summer 2009
- PAC election to be conducted, and ratification of election results to be approved (Anticipated for Spring, 2009)

Improve Public Infrastructure

- Complete San Ysidro Lighting Project
- Initiate construction of Camino de la Plaza Improvement Project
- Consider approving West Camino de la Plaza Improvement Project
- Enter into Agreement with the San Ysidro Health Clinic (SYHC) for Beyer Street Improvements
- Consider sidewalk improvements at San Ysidro Boulevard and Averil Street

Status

- 9 pole attachments installed, installation of 20 decorative lights underway, and planning and design complete for 35 cobra lights
- Construction underway, and slated for completion in Summer 2009
- Anticipate approval of West Camino de la Plaza Improvement Project (Spring, 2009)
- Approved Agreement with SYHC for funding assistance
- •
- Planning and design to be addressed in Community Plan Update

Increase Affordable Housing

- Implement El Pedregal Project (45 units)
- Implement Verbena Project (80 Units)
- Casas Ochoa ENA (55 units) consider approving DDA

- Construction underway, and slated for completion by July 2010
- Approved 1st Implementation
 Agreement; developer to apply for first round 2009 tax credits
- Proposal was deemed infeasible due to unstable economy and financial markets – ENA expired

San Ysidro Redevelopment Project Area Fiscal Year 2009 Work Plan Status - Continued

Economic Development

- Consider Specific/Plan for Pilot Village Implementation Effort
- Consider approving enhanced Storefront Improvement Program
- Approve Consultant Agreement with the San Ysidro Business Association (SYBA)
- Facilitate possible development of Las Americas East & West parcels
- Complete appraisal, and consider making offer to sale Civic Parcel to Las Americas ownership
- Consider entering into ENA for Las Ventanas Project

Status

- "Vision" for Pilot Village to be memorialized in San Ysidro Community Plan Update
- Draft guidelines, and supporting documentation have been completed
- Approved Agreement with the SYBA for consultant services
- Draft 6th Implementation
 Agreement is underway for development of Las Americas West
- Appraisal completed for Civic Parcel; potential sale/or RFP pending sale of Las Americas West
- "Vision" for subject parcels to be memorialized in San Ysidro Community Plan Update

Neighborhood Preservation

- Consider approving enhanced Residential Rehabilitation Program
- San Ysidro Community Plan Update

- Approved enhanced Residential Rehabilitation Program
- Approved funding for the San Ysidro Community Plan Update